Evaluation of Mine Water Treatment by Monitored Natural Attenuation at the Troy Mine, NW Montana

Scott Mason Hydrometrics, Inc



Why Care About Natural Attenuation of Metals

• It happens and it works!

• It can be an effective and economical part of a mine water management plan



What Is Natural Attenuation

- Reduction of metal concentrations in water by "natural" mechanisms:
 - Mineral precipitation
 - Adsorption
- In "natural" settings:
 - Soils and sediments
 - Groundwater



Troy Mine Natural Attenuation = Completion of Mineral Weathering Cycle

•Ore sulfide minerals (chalcocite, bornite, digenite) weather to release Cu ions to mine water (50 - 100 ppb)....

•Cu reacts with other ions in water to form more stable, low solubility copper minerals (carbonates, oxides, silicates) ...

•Which precipitate in sediments at the disposal site resulting in mine water/groundwater with low Cu concentration (5 ppb)



It's Science!



not Magic!





Science:

- **1.** Need to understand attenuation mechanisms
- 2. Factors controlling mechanisms
- 3. Conditions that might reduce attenuation effectiveness



It's Management!





Not "Set it and forget it"



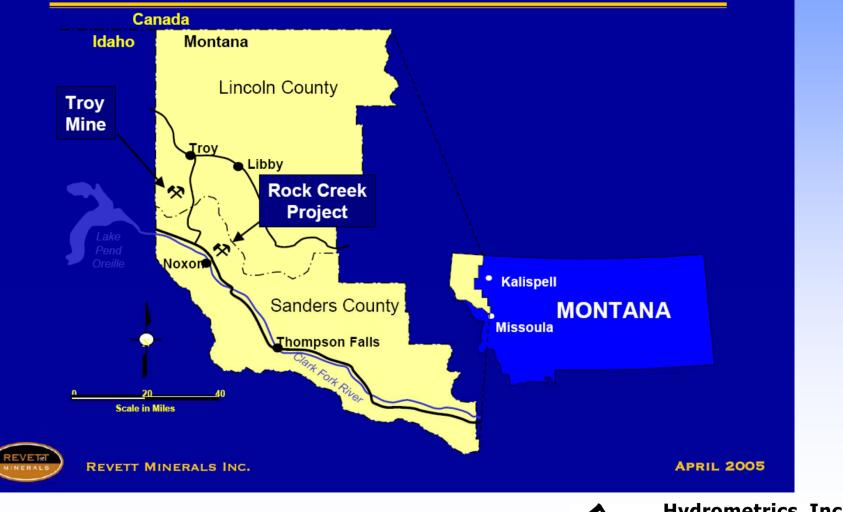
Management:

- 1. Monitoring
- 2. Maintenance
- 3. Mitigation

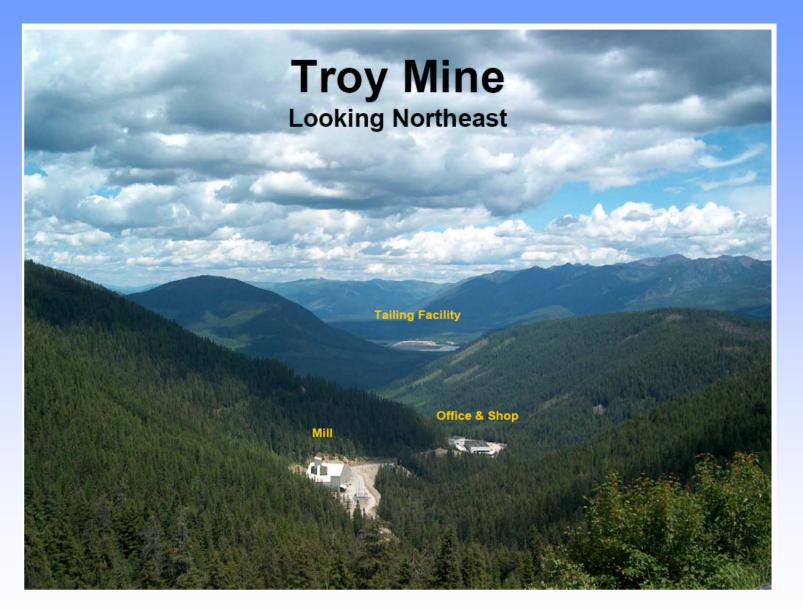
Not really "passive"



LOCATION









6,500 TPD; 0.75% Cu

ORE LOADING


Sediment-hosted stratiform Cu (chalcocite/digenite, bornite, native silver)



to he as















- Mine operated by Asarco from 1981 1993
- Troy Returned to production in late 2004
- 2009 production was 1.1M oz Ag and 8.6M lbs Cu
- 2010 production guidance: 1.1M oz Ag and 9.2M lb Cu



Interim Closure in 1993

Challenge:

- •1,000 gpm mine water w/ 50-100 ppb Cu
- Too much flow & too much Cu for discharge at mine site



Interim Closure in 1993

Interim plan:

•Allow partial mine flood

•Pump and pipe mine water to tailing impoundment for irrigation/dust control use

•Excess water allowed to pond on surface and infiltrate through decant pond



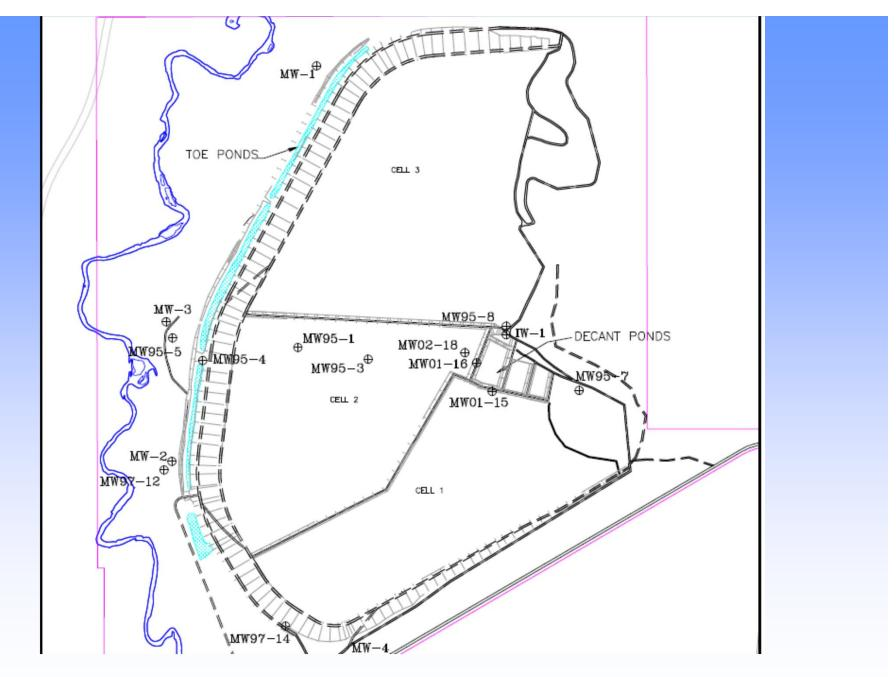
Troy Mine – Tailing Reclamation Area













Revisions to Final Closure Plan Began in 2000

- Observed copper goes in decant ponds but is not found in groundwater
- Looks like natural attenuation?
- Is it real?
- Need framework to prove it's happening, understand why and how it's happening, and plan to manage it.



Framework for Evaluation- Tiered Analysis Approach recommended by EPA (2007)

- 1. Demonstration of active contaminant removal from ground water;
- 2. Determination of the mechanism(s) and rate of attenuation;
- **3. Determination of the long-term capacity for attenuation and stability of immobilized contaminants;**
- 4. Design of performance monitoring program.




Step 1 - Evidence for Active Contaminant Removal:

- Comparison of copper with conservative "tracer" elements (i.e., nitrate from blasting) demonstrates that mine water is traveling to wells but Cu is not
- 2. Analysis of pond sediments demonstrates enrichment in Cu some sediments have 3x more Cu than ore!













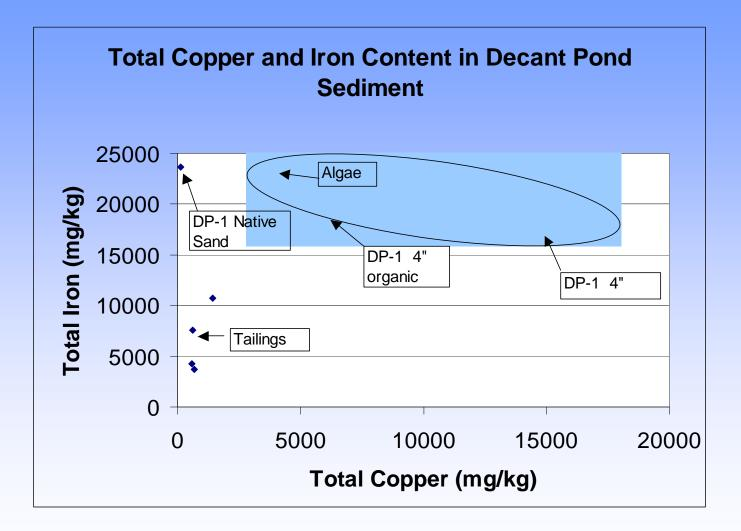










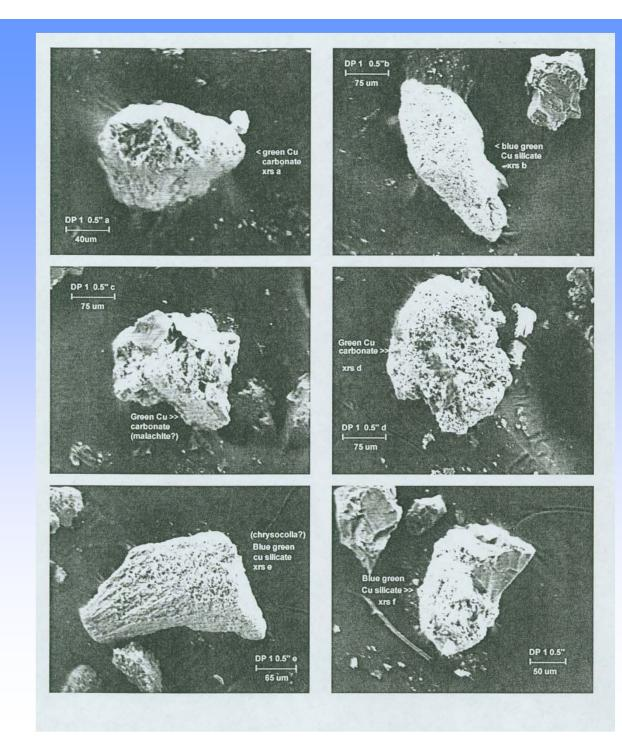




Step 2 - Demonstration of Mechanisms of Removal:

- Mineralogical and Geochemical Analyses:
- •Optical Microscopic evaluation
- •SEM and microprobe analysis
- •Whole rock analysis
- •Sequential extraction analysis





SEM images of copper carbonates and silicates

AKA the pretty blue and green stuff



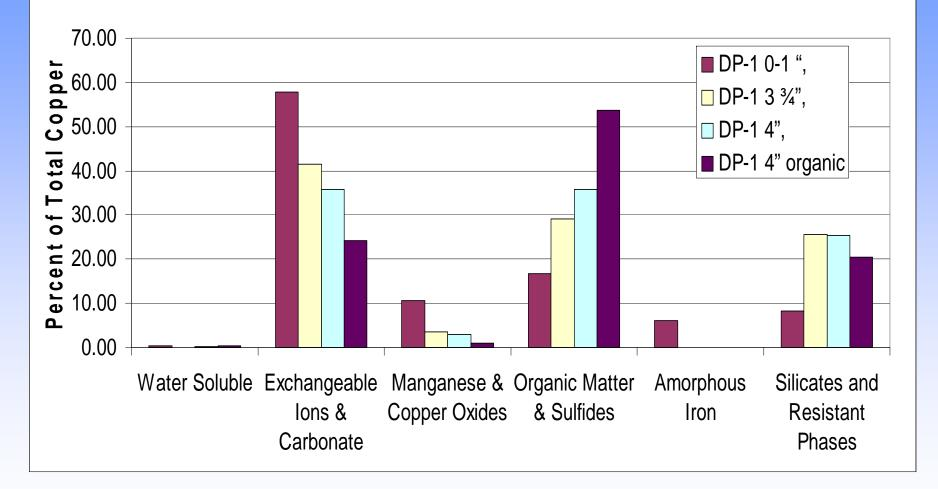


SEM images of CuFe & CuMn silicates; CuFe oxides

AKA the brown stuff



Copper Sequential Extraction Fractions in Decant Pond Sediments





Summary of Attenuation Mechanisms

Mechanism	Evidence
Carbonate Mineral Formation	Sequential extraction
(malachite)	Visual identification
	Electron microprobe analysis
Silicate Mineral Formation	Sequential extraction
(chrysocolla and CuMn	Visual identification
silicate=Mn-rich hisingerite?)	Electron microprobe analysis
Oxide Mineral Formation and Co-	Sequential extraction
precipitation with Iron oxides	Visual identification
(tenorite, delafossite? copper ferrite?)	Electron microprobe analysis
Ion Exchange/Adsorption	Sequential extraction
Organic Matter (Adsorption)	Sequential extraction
	Whole rock analyses



Step 3 - Long-term Capacity of Attenuation and Stability of Immobilized Contaminants

Copper Mineral Formation

•Are there limiting conditions?

•Are there limiting chemical reactants?



Mineral Formation Evaluated by Geochemical Equilibrium Modeling

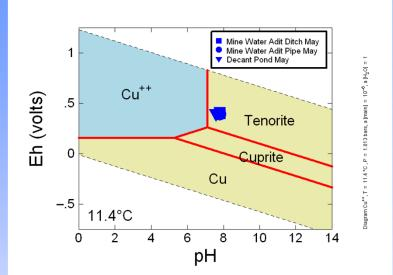
- 1. Determine the geochemical conditions in water (redox, activities, saturation indices etc)
- 2. Identify the geochemical controls on copper mineral formation
- 3. Identify the potential geochemical changes that could impede or preclude copper mineral formation and identify potential mitigation methods.
- 4. Provide format for communication of conclusions



Copper Phases Evaluated

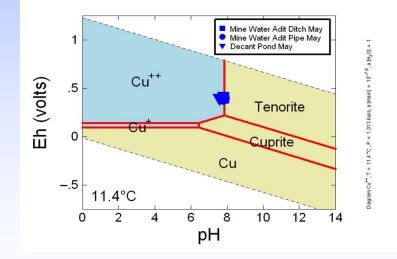
	Field Evidence	Model Predicted
Cu carbonate	malachite	malachite
Cu oxide & CuFe oxides	delafossite?	delafossite, tenorite, Cu ferrite
Cu silicate	chrysocolla? CuMn silicate	dioptase



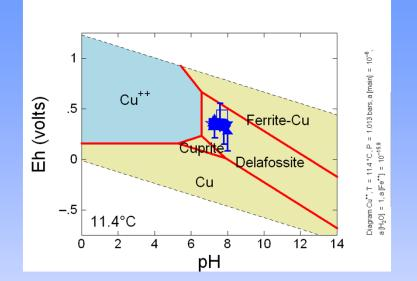


Cu-O system

Cu activity = $10^{-7.5} = 0.006$ ppm

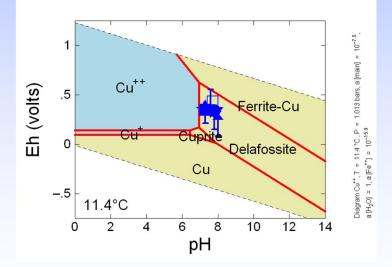




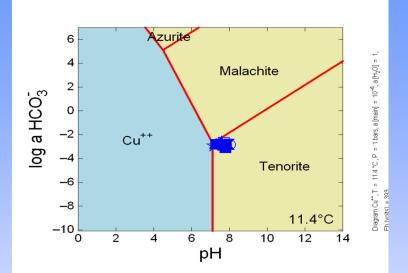


Cu-Fe-O system



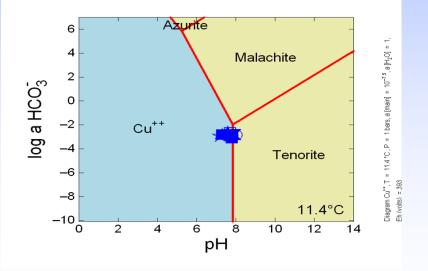




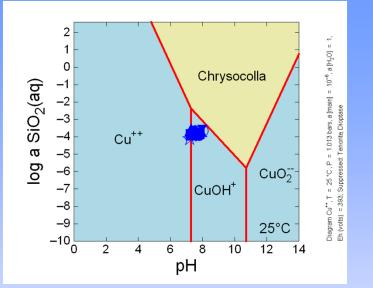


Cu-O-CO₃ system



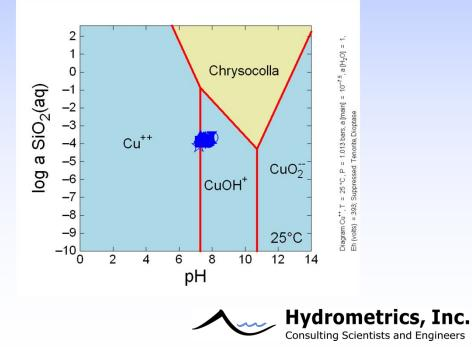






Cu-SiO₂ system (dioptase suppressed)

Cu activity = $10^{-7.5}$ = 0.006 ppm



Summary of Mineral Formation

Required Conditions	Limiting Factor?
Neutral/alkaline pH;	No, mine water expected to be neutral in perpetuity
Oxidizing redox conditions	No, abundant oxygen
Moderate amounts of silica (8 – 12 ppm)	No, abundant silica in tails
Moderate amounts of Bicarbonate (100 ppm)	No, abundant atmospheric CO_2 , carbonate in mine and tails



Step 4 - Performance Monitoring and Maintenance Program

Required Conditions	Maintenance	Contingency
Neutral/alkaline pH;	Monitor	Alkaline addition
Oxidizing redox conditions	Monitor & prevent over buildup of organic matter in pond	Aeration, dredge ponds
Moderate amounts of silica	Monitor	Increase contact with tailings
Moderate amounts of bicarbonate	Monitor	Alkaline addition



Step 5 - Regulatory Approval

Ongoing NEPA review and pending Agency approval ...



Keys to Using Natural Attenuation for Treatment at Troy Mine

Good rock ! So ...

- Very good mine water quality initially neutral pH, low metals
- Tailings do not negatively affect water quality



Keys to Using Natural Attenuation for Treatment at Troy Mine

Time ...

- 1. For reactions to happen: in mine pool, in pipeline, running across tails, north cell pond, decant pond, percolation to groundwater
- 2. Interim closure : allowed full-scale proof and evaluation



Thermodynamics wins

Chemical equilibrium may be achieved (or close enough) ...


In the right conditions ...

If you have enough time ...



Questions?











Copper Sequential Extraction Fractions in Decant Pond Sediments

